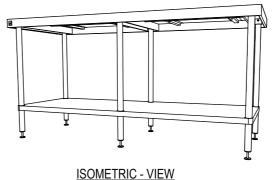
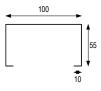


CONSTRUCTION DETAILS



do not scale



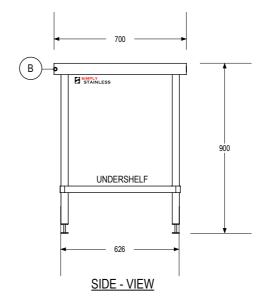
REINFORCING CHANNEL I **DETAILS**



REINFORCING CHANNEL II **DETAILS**



REINFORCING CHANNEL III **DETAILS**



REINFORCING CHANNEL III TO PUT STUDS FOR DRAWER SOCKET 38mm x 48mm

REINFORCING CHANNEL I FOR

STAINLESS STEEL SCREW M8x8

SOCKET



www.simplystainless.com Modular Sinks Tables and Shelving

COPYRIGHT © 2016

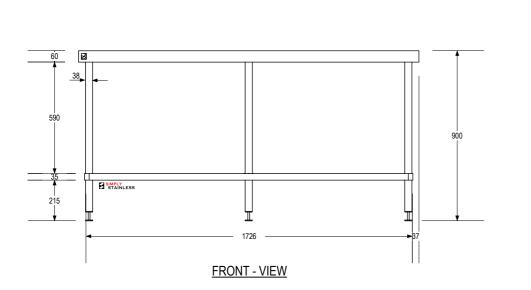
This drawing is the property of CI Group Pty Ltd. Trading as SIMPLY STAINLESS and It may not be copied, reproduced or modified in whole or in part without prior written permission of CI Group Pty Ltd. SIMPLY STAINLESS reserves the right to change specification and design without notice.

EU 01-7-1800 WORK BENCH

FULL SS CONSTRUCTION NOTES:

- 1. TOP MADE FROM 1.2mm STAINLESS STEEL.
- CHANNEL REINFORCING I, II & III MADE FROM
 1.2mm STAINLESS STEEL.
 FRAME MADE FROM Ø38mm STAINLESS STEEL
- 4. UNDERSHELF MADE FROM 1.2mm STAINLESS
- STEEL.

 5. FEET ARE ADJUSTABLE STAINLESS STEEL DISC SHAPED FEET.



В